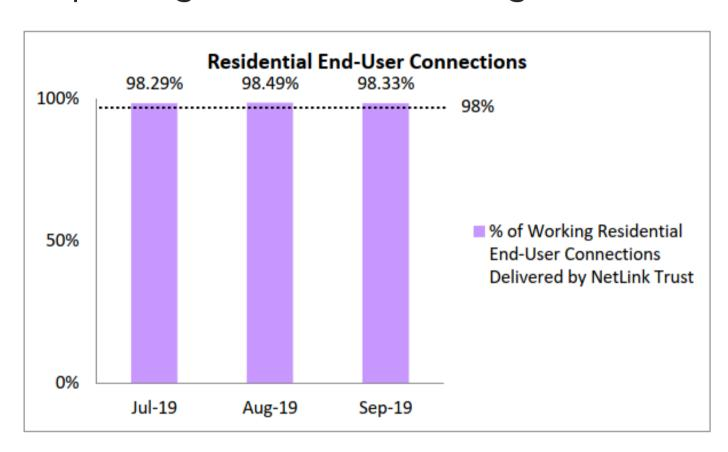


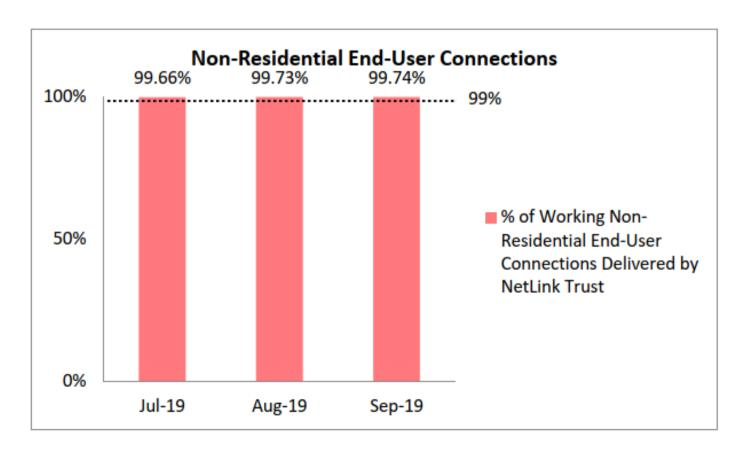
NetLink Trust's Fibre Connection Service QoS Performance for Q3 2019

Quality of Service (QoS) Standards for NetLink Trust's Fibre Connection Services for the Jul – Sep 2019 Quarter

Percentage of Residential End-User Connections Delivered to NetLink Trust's Requesting Licensees in Working Condition



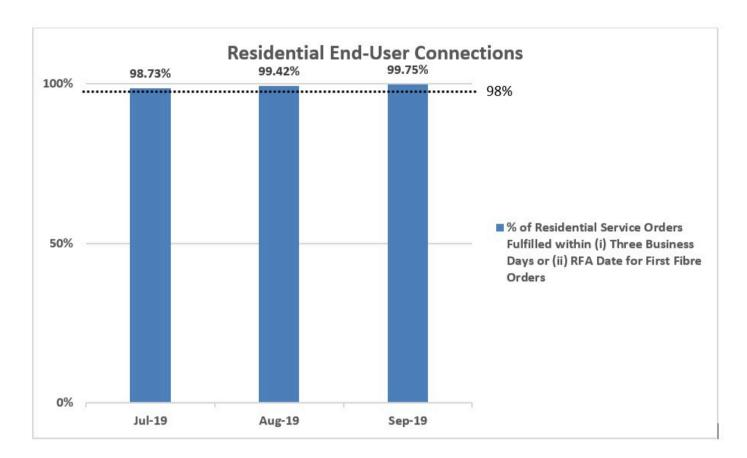
Percentage of Non-Residential End-User Connections Delivered to NetLink Trust's Requesting Licensees in Working Condition





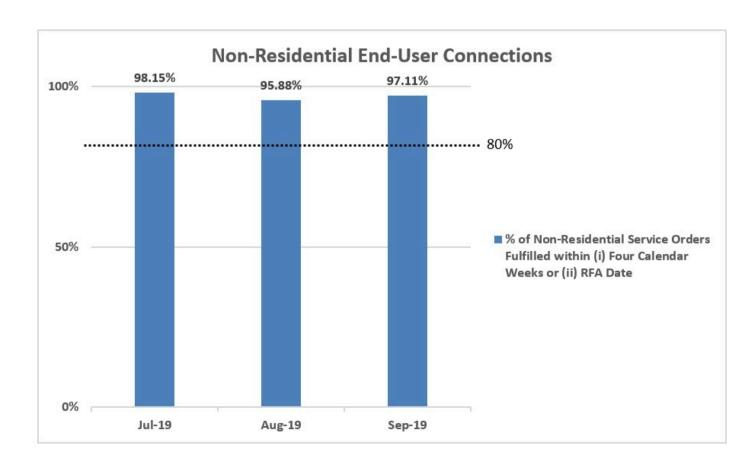
NetLink Trust's QoS Performance for Timeframe in the Provisioning of End-User Connection Services

1. Percentage of Residential Service Orders Fulfilled within (i) Three Business Days of the Date of the Service Order or (ii) by Request For Activation ("RFA") Date for First Fibre Orders



When both first and second fibre orders are aggregated together, between July to September 2019, NetLink Trust has fulfilled 97.20% to 98.99% of orders within three business days or RFA date, and 99.07% to 99.58% of orders within seven business days or RFA date + 4 business days.

2. Percentage of Non-Residential Service Orders Fulfilled within Four Calendar Weeks from the Date of the Service Order





NetLink Trust has fulfilled 99.56% to 99.77% of orders within eight calendar weeks or RFA date + 4 calendar weeks in July to September 2019.